

90-90-90 Targets Update

July 21, 2019 • Mexico City

SPONSORED BY:







Fast Track Cities 90-90-90 Progress Update South Africa

90-90-90 Targets Update

July 21, 2019 • Mexico City

Gloria Maimela, MBBCH, MBA
Wits RHI, University of the Witwatersrand



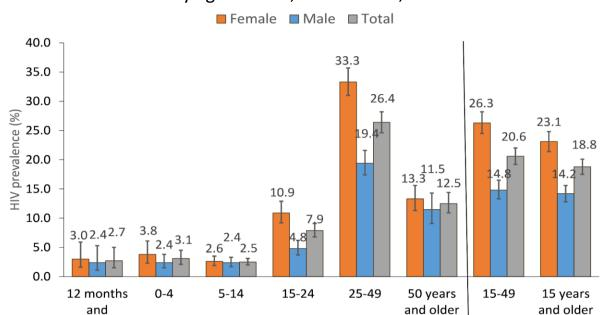


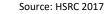




South Africa is home to 20% of people living with HIV

HIV by age and sex, South Africa, 2017







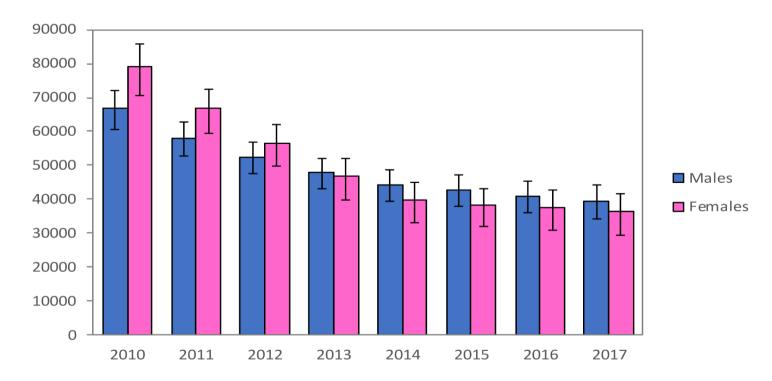


and younger



Age group (years)

South Africa: adult AIDS deaths, by year



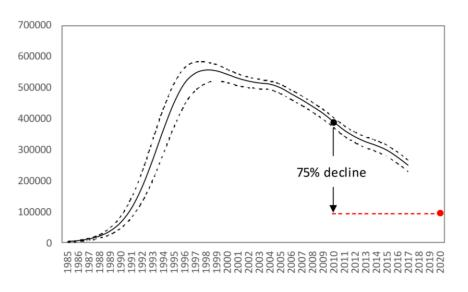




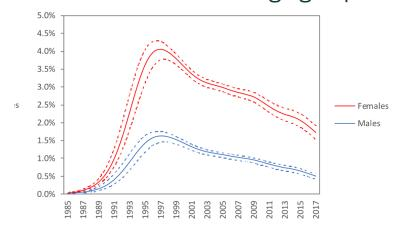




South Africa: annual new HIV infections



HIV Incidence in 15-29 age group



HIV incidence 1.39 (95% CI 1.16 – 1.62)

...Ongoing incidence in young women









South Africa: Total population 90-90-90 Cascade

April 2019





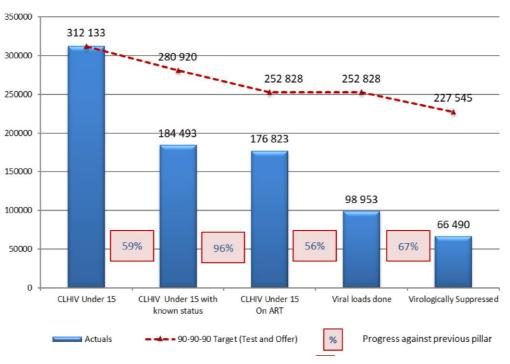






90-90-90 Cascade – Children under 15

(Apr 2019 - South Africa)



Source: National Department of Health, SA





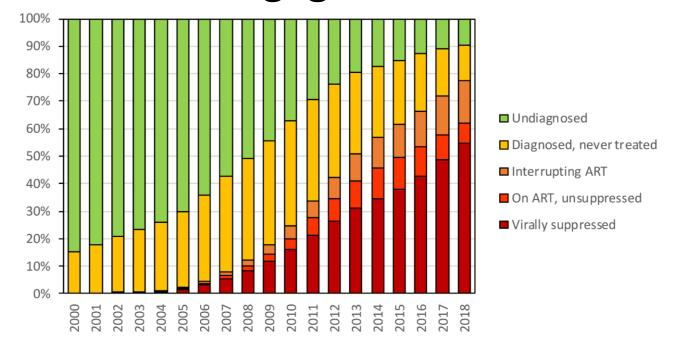








Percentage of HIV positive individuals at different levels of engagement in HIV care



Source: Thembisa Model 4.2













Programme achievements

Achievements	Highlights
Progressive and enabling policies	HIV self screening, universal test and treat (UTT), same day ART initiation
Political will	Minister circular calling for action and accountability
Making post exposure prophylaxis (PrEP)	PrEP available to adolescent girls and young women
available to vulnerable populations	(AGYW), men who have sex with men (MSM) and sex workers, plans to scale to men
Scaling of voluntary medical male circumcision (VMMC)	>3.9million VMMCs since 2010
Scaling of differentiated service delivery models	Increased number of external medicine pick-up points
	from 178 in April – 524 in May 2019
Scaling of community oriented models	Training of community health workers (CHWs) to support linkage and retention in care
Transition to Dolutegravir-based regimen	Training commenced 1st July

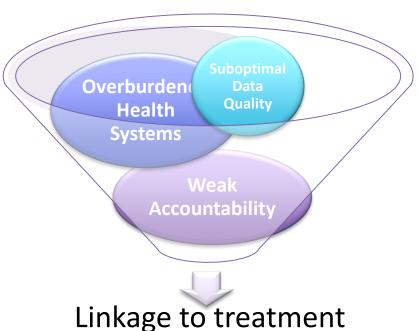
"UNAIDS report shows South Africa is making huge advances in the fight against the HIV/Aids epidemic" eNCA media release, 17 July 2019.







Key Challenges



Retention in care



Ensuring medicine supply and management = demand





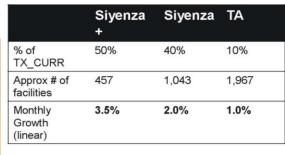


Siyenza...we are doing it

The Path to 6.1million People on Treatment by 2020



Planned growth factor in PEPFARsupported sites



TA: 500,000

7,000,000			
6,000,000			%
5,000,000		Chromatic O. 4 Million	T
4,000,000		Siyenza+: 2.4 Million	fa
3,000,000			G (I
2,000,000		Siyenza: 2.0 Million	<u> </u>
1,000,000		Central: 1.2 Million	Г
_			,
ENOO	E41803 E41804 E45001	ENDOS ENDOS ENDOS	×
■25 Cent	ral Support districts TA	■ Siyenza ■ Siyenza +	-

Source: PEPFAR CDC - USAID








Operation Phuthuma

10-point Plan

Project Plan aligned to 10-point plan for Acceleration towards 6.1m

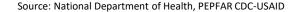
- 1. Strengthen **management** (including quality patient centred-care)
- 2. Strengthen data systems; clean up data
- 3. Same day initiation; follow-up first missed appointment
- 4. Use unique ID (HPRN)
- 5. All trained NIMART nurses (23 000) to **initiate** patients
- 6. Set performance targets for: NIMART nurses; lay counsellors; data clerks; CHWs
- 7. Strengthen **CCMDD** and increase pick up points
- 8. Decrease waiting times by for example improving the filing system
- 9. Provide services in extended working hours

10.Accountability to MECS/HODs and reward facilities that perform against targets











Acknowledgements







Dr Gloria Maimela
Director: Health Programmes, Wits RHI
+27 (0) 72 528 0727 | gmaimela@wrhi.ac.za





